

1800 750 900

Mesh Stillage / Transport Cages

Multi-purpose transport or storage cages which are great for storing products both indoor and outdoor.

- These cages can also be stored on pallet racking
- Drop down removable front gate
- Cages can be stacked 2 high when loaded and 4 high unloaded
- Available in 2 standard sizes
- Optional floor available
- Finish: Zinc plated
- Supplied flatpacked (can be assembled on request)
- Load Capacity: 1000kg
- Unit Weights: 53kg (SC377) and 65kg (SC825)











Code	Description	Int. Dimensions (WxDxH)	Ext. Dimensions (WxDxH)
SC377	Galvanised Storage Cage - Low	1080x1080x377mm	1160x1200x614mm
SC825	Galvanised Storage Cage - Standard	1080x1080x825mm	1160x1200x1000mm
SC830	Galvanised Floor (fits SC825 and SC377 cages)	-	-



Double Size Collapsible Mesh Cage

These double length cages are ideal for storage of long and awkward items

- Front and rear gates half fold down and are fully removable, allowing safe, easy and fast access to goods
- Pallet Rack Safe unique positive locking base design
- Collapse/Assemble in seconds
- 4 Way forklift access & pallet truck entry
- Anti-tip base design
- Half fold down & Fully removable front and rear gates
- Zinc plated finish
- Stackable 4 high

Code

SC220

- Dimensions: 2200x1158x1035mm (LxWxH)
- Safe Working Load: 1050kg



Wire	Mesh	Cage
AAIIC	IAICOLL	Laye

Description

These wire cages are a well constructed multi-purpose cage ideal for retail, production and warehousing applications with the advantage of being totally collapsible for economical storage and transport.

Comes complete with both front and rear half drop access panels and our own unique design heavy duty cross supports allowing for high bay racking.

Also available are optional 150mm diameter rubber swivel castors (2 with brakes)

Specifications

- External dimensions: 1170 x 1170 x 860mm high (excl. wheels)
- Collapsed dimensions: 1170 x 1170 x 230mm high (excl. wheels)
- Add an extra 95mm to overall height when optional wheels fitted.
- Internal dimensions: 1150 x 1150 x 740mm
- Foot Height: 100mm
- WLL (Working Load Limit): 1000kg evenly spaced
- Stackable 2 high when fully laden
- Double end drop down access panels
- Unique cross support braces for racking
- End panels for labels and signs
- Volume: approx 0.9 cu m
- Wire thickness: 6mm
- Unit weight: 30kg
- Zinc finish

Code	Description
SC920	Wire Mesh Cage
SC920C	Castor Kit (includes 4 swivel castors with brackets)









Stackable Stillage Cage

These galvanised stackable stillages are an excellent form of warehouse and yard storage. Designed to store long awkward objects for easy transport, these units may be stacked to make use of the vertical space in your warehouse.

- External Dimensions: 1430x1060x1200mm (WxDxH)
- Internal Dimensions: 1320x950x1010mm (WxDxH)
- Load Capacity: 1000kg
- Can be safely stacked 3 high when in use
- Two-way bracing allowing forklift access from two directions
- Collapsible
- Finish: Hot dipped galvanised

Code	Description
SC950	Stackable Stillage Cage





Galvanised Mesh Cage

These mesh cages are an excellent form of warehouse and yard storage. These units are stackable as well as having the capability of being stored in a pallet rack.

- Can be folded down flat for easy storage when not in use
- Folded Height: 300mm
- Size: 1150x1150x890mm (WxDxH)
- Load Capacity: 1000kg
- Can be safely stacked 4 high when in use
- Mesh Size: 100x50mm 6mm

Code	Description
SC750	Galvanised Mesh Cage

Wire Pallet Cages

Convert your pallets into cages with the guick and easy to use cages.

- Can be folded down flat for easy storage when not in use
- Half Height Size: 1170x1170x400mm (WxDxH)
- Full Height Size: 1170x1170x800mm (WxDxH)
- Mesh Size: 100x50mm 6mm
- Pallet not included



Code: SC753



Code: SC754



Stillage Mesh Cage

These mesh cages are an excellent form of warehouse storage.

Combining the usefulness of mesh cages with the flexibility of stillages, these stillage mesh cages may be stacked higher than a normal mesh cage due to the stillage posts as well as stored in pallet racking.

- Solid steel floor
- Forklift access from front and sides
- Powdercoated frames with gal mesh sides
- Can be collapsed for storage
- Collapsed Height: 300mm
- Size: 1200x1000x970mm (WxDxH)
- Load Capacity: 1000kg
- Can be safely stacked 5 high when in use







Safely stacked 5 high in use



Fits on pallet racking

Code	Description
SC930	Stillage Mesh Cage

Heavy Duty Industrial Storage Cabinets **STORMAX**



- These heavy duty industrial storage cabinets are made from reinforced sheet metal and are great for storing tools, parts and many other items in the workplace
- Full height cabinets come standard with 4 adjustable shelves and 1/2 height cabinet comes standard with 2 adjustable shelves
- Extra shelves can be purchased if required
- Optional drawer units can be purchased in either 100mm or 200mm deep
- Drawers come standard with adjustable dividers as
- Finish: Powdercoated light grey with light blue coloured doors/drawers





Full Height Cabinet

- Shelf Capacity: 150kgs
- · 4 adjustable shelves as standard
- 3 point key lock system
- Optional drawer units available which fit inside unit so doors can be locked

Code: C8120



Drawer units come with these dividers

1/2 Height Cabinet

- Shelf Capacity: 150
- · 2 adjustable shelves
- 3 point key lock sys
- Option drawer units which fit inside uni be locked

Code: C8121


Okgs es as standard stem ts avaïlable it so doors can	

Code	Description	Dimensions
C8121	1/2 Height Industrial Cabinet	900x900x450mm (HxWxD)
C8120	Full Height Industrial Cabinet	1800x900x450mm (HxWxD)
C8123	Small Drawer Unit (fits inside cabinets)	100mm deep
C8124	Large Drawer Unit (fits inside cabinets)	200mm deep
C8144	Extra Shelves (to suit cabinets)	840x380x30mm (WxDxH)



Industrial Tooling Cabinet on Wheels

- Heavy duty tooling cabinets, ideal for industrial applications and serious workshops
- The sliding drawers are a welded strengthened single rail design coupled with high quality mechanical bearings for long lasting smooth operation
- Each drawer is rated at 100kg load capacity with 97% drawer access
- Single key lock design for safe storage. Each drawer has a mechanical safety lock which allows one drawer to be opened at a time, preventing the cabinet from tipping over
- 2 fixed & 2 swivel 125mm castor wheels
- All drawers come with adjustable steel dividers
- Drawer Capacity: 100kg each
- Size: 565x580x900mm (WxDxH)
- 6 Drawers
 - 2 Drawers x 75mm
 - 2 Drawers x 100mm
 - 2 Drawers x 150mm
- Unit Weight: 100kg





Code Description

Industrial Tooling Cabinet on Wheels







TORMAX



Drawer Industrial Tooling Cabinet

- Heavy duty tooling cabinets, ideal for heavy duty industrial applications
- The sliding drawers are a welded strengthened single rail design coupled with high quality mechanical bearings for long lasting smooth operation
- Each drawer is rated at 100kg load capacity with 97% drawer access
- Single key lock design for safe storage. Each drawer has a mechanical safety lock which allows one drawer to be opened at a time, preventing the cabinet from tipping over
- All drawers come with adjustable steel dividers
- Drawer Capacity: 100kg each
- Overall Size: 881x653x1200mm (WxDxH)
- Drawer 1 to 6 150mm high
- Drawer 7 200mm high
- Unit Weight: 100kg

Code	Description	
C8125	Industrial Tooling Workstation	

Peg Board Tool Trolley

- Great tool trolley for general workshop use
- Comes with metal pegboard on back as well as the sides which can be used to hold tools and equipment
- 4 heavy duty castors (2 swivel and lockable and 2 fixed)
- Load Capacity: 250kg
- Finish: Powdercoated light grey
- Handle Height: 825mm

Code	Description	
T8186	Peg Board Tool Trolley	

Trolley Dimensions

- Overall Width: 415mm
- Overall Length: 670mm
- Overall Height: 1730mm
- Back Panel Width: 605mm Back Panel Height: 440mm
- Top Shelf Height: 900mm
- Middle Shelf Height: 510mm
- Bottom Shelf Height: 160mm

accessories

Industrial Tooling Workstation

Heavy duty tooling cabinets for industrial workshop applications

The sliding drawers have quality smooth operation bearings

5 lockable drawers and cupboard

The shelf as shown in the image is adjustable

Draw Capacity: 100kg per drawer

Finish: Powdercoated light grey and blue

Bench Height: 950mm

2 lockable castors

Fixed metal peg board panel which suits our range of hooks and accessories on the following page

Dimensions: 1100x580x950mm (LxWxH)



Code Description

C8185 **Industrial Tooling Workstation**



Heavy Duty Industrial Work Benches

- Heavy duty steel industrial work bench with optional peg board panel and lockable drawer set
- This work bench has a 1000kg top bench capacity
- Comes standard with adjustable feet for levelling on uneven floors however a castor kit is also available
- Finish: Powdercoated light grey
- Drawer Capacity: 100kg per drawer
- 2 drawer units available as shown in images
- Metal peg and louvre panel is great for storing parts bins and tools and bottom tray for additional off-bench storage space
- Work benches available in 1800mm and 2100mm long
- Back panel sets come with shelves and both square hole pegboard and louvre panel as pictured



STORMAX

6 Drawer Unit - Drawer Size Details	
Drawer No.	Drawer Depth
1 & 2	75mm
3 & 4	100mm
5 & 6	150mm







See page 255 for hooks and accessories



Code	Description	Dimensions
B8101	Industrial Work Bench - 1800mm	1800x750x900mm (LxWxH)
B8102	Work Bench Back Panel Set (to suit B8101)	1735x205x825mm (LxWxH)
B8107	Industrial Work Bench - 2100mm	2100x750x900mm (LxWxH)
B8108	Work Bench Back Panel Set (to suit B8107)	2035x205x825mm (LxWxH)
B8100	Work Bench 2 Drawer Unit	565x580x280mm (WxDxH) - 100mm drawers
B8103	Work Bench 6 Drawer Unit	565x580x750mm (WxDxH)
B8101C	Castor Kit to fit (includes 4 swivel castors with brakes)	raises bench by 80mm










Louvre Panel & Square Hole Boards & Accessories

- These wall mountable panels are available with louvre panel slots or square pegboard holes for hanging items
- Panels can be mounted onto benches, walls, racking, shelving trolleys and more
- Large range of hanging hooks accessories available





Code	Description	Dimensions
C8200	Metal Lourve Panel Board (Landscape)	900x455x20mm (WxHxD)
C8201	Metal Square Hole Pegboard	900x455x20mm (WxHxD)
C8204	Single Hook	25mm long
C8205	Single Hook	75mm long
C8206	Single Hook	150mm long
C8207	Double Hook	25mm long
C8208	Double Hook	75mm long
C8209	U Shape Hook	23x35mm (LxW)
C8210	U Shape Hook	70x25mm (LxW)
C8211	3 Prong Hook	150mm long
C8212	Round Hook	23x55mm
C8213	Spanner Holder	135mm long
C8214	Screwdriver Holder	390mm long

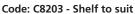




Louvre & Square Hole Panel Trolleys

- Strong metal panel trolleys which are ideal for storing either Stor-Pak bins or tools on hooks
- Fitted with 2 lockable castors
- Powdercoated grey colour
- Can be fitted one side with louvre panel and one side with square hole metal pegboard or a mix of both on each side on request
- Wheels can be removed to make fixed shelving if
- Storpak bins and panel hooks are sold separately










Code	Description	Dimensions
10730	Louvre Panel Trolley	980x600x1540mm (WxDxH)
10735	Square Pegboard Panel Trolley	980x600x1540mm (WxDxH)
C8203	Shelf to fit Panel Trolley	935x215mm (WxD)

Louvre Panels (Metal & ABS Plastic)

- These louvre panels are available in both metal and ABS plastic and can be used for many applications including work benches, packing areas, walls, shelving etc
- 4 standard sizes in the metal louvre panel and 2 standard sizes in the ABS plastic panels







Code	Description	Dimensions (Width x Height)
10740	Metal Lourve Panel Board	450x450mm
10741	Metal Lourve Panel Board	450x900mm
10742	Metal Lourve Panel Board	450x600mm
10743	Metal Lourve Panel Board	450x1800mm
10744	ABS Plastic Lourve Panel Board	460x153mm
10745	ABS Plastic Lourve Panel Board	460x460mm

Heavy Duty Warehouse Packing Bench

- Strong heavy duty work or packing bench
- Rated to over 500kg capacity
- Timber board is 25mm MDF
- Bench Size: 2400x900x900mm (LxWxH)
- Bench is supplied flat packed
- Image shown with optional bottom shelf





Code	Description
13560	Heavy Duty Packing Bench
13562	Optional Bottom Shelf
LS1800C	Castor Kit to suit longspan shelving (includes 4 castors with brakes)

Stainless Steel Benches

- Flat top work bench available in 600mm & 900mm depths
- 1.2mm thick 304 grade stainless steel top no. 4 finish
- 2mm heavy duty steel backing to work top with hat channel reinforcement
- 38mm diameter round stainless steel tube legs, satin polished,
- Adjustable nylon bullet feet supplied as standard
- 1mm thick galvanised steel under shelf
- Optional castor kits can be added to any work bench to make
- Optional additional under shelves are available
- Supplied flat packed ready for assembly



Code	Description	Dimensions (Width x Depth x Height)	Legs
SS1001	Stainless Steel Bench	600x600x900mm	4
SS1002	Stainless Steel Bench	900x600x900mm	4
SS1003	Stainless Steel Bench	1200x600x900mm	4
SS1004	Stainless Steel Bench	1500x600x900mm	4
SS1005	Stainless Steel Bench	1800x600x900mm	6
SS1006	Stainless Steel Bench	2100x600x900mm	6
SS1007	Stainless Steel Bench	2400x600x900mm	6
SS1008	Stainless Steel Bench	900x900x900mm	4
SS1009	Stainless Steel Bench	1200x900x900mm	4
SS1010	Stainless Steel Bench	1500x900x900mm	4
SS1011	Stainless Steel Bench	1800x900x900mm	6





Heavy Duty Pallet Racking Packing Benches

- Strong heavy duty work or packing bench made from pallet racking material
- Bottom shelf can be adjusted up and down
- Timber board is 18mm chipboard
- Bench is supplied flat packed with frames pre-assembled for quick and easy setup
- Includes botttom shelf as pictured
- Support braces supplied which sit under timber to stop sagging
- Optional castor kit available



Code	Description	Overall Bench Size (Length x Height x Depth)
WB4001	Heavy Duty Packing Bench	1555x915x840mm
WB4002	Heavy Duty Packing Bench	2920x915x840mm
WB4005	Castor Kit to suit work benches (4 x swivel lockable castors)	-



CUSTOM MADE BENCHES

We can custom make work and packing benches to your particular requirements. Contact us for details and pricing

1800 750 900





Code: CB8104 Packing bench with computer keyboard slide out shelf





Heavy Duty Filing Cabinets

- Versatile, functional & practical steel filing cabinets available in 2, 3 and 4 drawer to suit your individual requirements
- Supplied fully assembled
- All our filing cabinets have anti-tilt safety device
- Filing cabinets are key lockable
- Available in light grey, beige and black colours

Colours Available













Code	Description	Dimensions (Width x Height x Depth)
10157	2 Drawer Filing Cabinet	465x720x620mm
10158	3 Drawer Filing Cabinet	465x1020x620mm
10159	4 Drawer Filing Cabinet	465x1320x620mm

^{*}Please specify colour preference when placing your order (light grey, beige or black)

Heavy Duty Stationery Cupboards

- Versatile, functional & practical steel office cabinets which allow freedom to create & configure storage areas to suit your individual requirements
- Supplied fully assembled
- All cupboards are key lockable
- Available in 1/2 height and full height sizes
- Available in light grey and beige colours as pictured

Colours Available







Code	Description	Dimensions (Width x Height x Depth)
10151	Half Height Stationery Cabinet (includes 1 shelf)	920x915x450mm
10152	Full Height Stationery Cabinet (includes 3 shelves)	920x1830x450mm
10153	Extra Shelf to suit Stationey Cabinet	-

^{*}Please specify colour preference when placing your order (light grey or beige)









Heavy Duty Personal Lockers

- Ideal for the secure storage of personal items for employees and visitors etc
- Available in 5 different configurations as standard however other sizes and configurations can be made
- 2 standard widths available (305 & 380mm)
- Reinforced doors for increased strength and security
- Ventilation louvers are fitted to all doors
- Choice of key or padlock lockable
- Manufactured from powdercoated steel
- 10 year warranty

Colour: Standard is light grey however other colours are available on request



Sloping tops available on request



Padlockable Lockable



Key Lockable



We can supply locker stands for any bank of lockers - please contact us for pricing

Code	Description	Dimensions (Width x Depth x Height)	Colour
PL1003	Personal Locker (1 door)	305x457x1830mm	Light Grey
PL1001	Personal Locker (1 door)	380x457x1830mm	Light Grey
PL1005	Personal Locker (2 door)	305x457x1830mm	Light Grey
PL1002	Personal Locker (2 door)	380x457x1830mm	Light Grey
PL1007	Personal Locker (3 door)	305x457x1830mm	Light Grey
PL1008	Personal Locker (3 door)	380x457x1830mm	Light Grey
PL1009	Personal Locker (4 door)	380x457x1830mm	Light Grey
PL1010	Personal Locker (6 door)	305x457x1830mm	Light Grey
PL1011	Personal Locker (6 door)	380x457x1830mm	Light Grey

Please specify lock type when placing your order (padlock or key)



Premium Office Gas Lift Chairs

- Premium quality office gas lift chairs to suit every need
- 4 chairs come with a choice of fabric colours as pictured below
- The C1103 draftsman chair has a choice of castors or nylon floor glides















The four chairs pictured above, have a choice of 4 fabric colours. Please specify your preferred choice when placing your order.









Code: C1105

Code: C1106

Code	Description	Colours Available
C1100	Typist Chair	*Burgundy, Charcoal, Navy, Black
C1101	Computer Chair	*Burgundy, Charcoal, Navy, Black
C1102	Clerical Chair (with arms)	*Burgundy, Charcoal, Navy, Black
C1103**	Draftsmans Chair (with foot rest surround)	*Burgundy, Charcoal, Navy, Black
C1104	Office Chair (with airpump lumbar support & arms)	Black
C1105	Executive Chair (with arms & headrest)	Black
C1106	Managers Chair (with mesh back & arms)	Black
C1107	Executive Chair (with mesh back, arms & headrest)	Black

^{*}Please specify your preferred fabric colour when placing your order

^{**}Code number #C1103 has a choice of castors or nylon glides (please specify when placing your order)





Industrial and Cleanroom Seating

- This seating is designed to withstand hard use, moisture and chemicals in the industrial environment
- Ideal for workplace environments such as factory production lines, clean rooms, workshops and laboratories
- Easy clean polyurethane or industrial vinyl seats and backrests
- Gas lift chairs are available with glide feet or standard castors













Code	Description	Height Adjustment
C1200*	Polyurethane Saddle Seat	420-620mm
C1201*	Polyurethane Stool (with foot rest surround)	590-840mm
C1202*	Polyurethane Chair	460-660mm
C1203*	Polyurethane Round Seat (with foot rest surround)	590-840mm
C1204*	Polyurethane Round Seat	420-620mm
C1205	Visitors Chair (with padded seat & back)	-

^{*}These chairs have a choice of castors or nylon glides (please specify when placing your order



Office Furniture

- Quality office furniture supplied flat pack ready for quick and easy installation
- We can arrange installation if required
- A choice of 3 colours as pictured to the right is available in most pieces of furniture (please specify colour choice when placing your order)
- 3 year warranty





Straight Office Desk

Code	Description	Dimensions (LxWxH)
FS4001	Straight Office Desk	1800x900x730mm
FS4002	Straight Office Desk	1500x750x730mm
FS4003	Straight Office Desk	1800x750x730mm
FS4004	Straight Office Desk	1200x600x730mm
FS4005	Straight Office Desk	900x600x730mm

3 Piece Corner Workstation



Code	Description	Dimensions (LxWxDxH)
FS4006	CNR Workstation	1200x1200x600x730mm
FS4007	CNR Workstation	1200x1500x600x730mm
FS4008	CNR Workstation	1200x1800x600x730mm
FS4009	CNR Workstation	1200x2100x600x730mm
FS4010	CNR Workstation	1500x1500x600x730mm
FS4111	CNR Workstation	1800x1500x600x730mm
FS4112	CNR Workstation	1800x1800x600x730mm
FS4113	CNR Workstation	2100x1500x600x730mm
FS4114	CNR Workstation	2100x1800x600x730mm
FS4115	CNR Workstation	2100x2100x600x730mm



1 Piece Corner Workstation

Code	Description	Dimensions (LxWxH)
FS4011	Corner Desk -Left	1800x1200x730mm
FS4012	Corner Desk -Right	1800x1200x730mm





Drawer Units

Code	Description
FS4016	Fixed Drawer Unit - 1 Drawer
FS4017	Fixed Drawer Unit with 1 Filing Drawer







Desk Hob

Code	Description	Dimensions (LxDxH)
FS4019	Desk Hob	1500x350x400mm
FS4020	Desk Hob	1800x350x400mm

Desk Hob is not available in grey



Mobile Pedestals

Code	Description	Dimensions (HxWxD)
FS4021	Mobile Pedestal - 2 File Drawers	690x465x447mm
FS4022	Mobile Pedestal - 3 Drawer (2 box drawer, 1 file drawer)	690x465x447mm
FS4023	Mobile Pedestal - 4 Drawer (4 box drawers)	690x465x447mm



Conference Desk End

Code	Description	Dimensions (WxDxH)
FS4024	Conference Desk End -Right	2300x900x730mm
FS4025	Conference Desk End -Left	2300x900x730mm

Size: 1040x1040x380mm (HxWxD) Adjustable Shelves 20 Holes

Pigeon Hole Unit

Lockable Drawers

Code	Description
FS4026	Pigeon Hole Unit
Pigeon Hole Unit is not available in grey	









Bookcase Unit

Bookcase Adjustable 25mm Shelves

Code	Description	Dimensions (HxWxD)
FS4027	Bookcase	900x900x315mm
FS4028	Bookcase	1200x900x315mm
FS4029	Bookcase	1800x900x315mm



Size: 1800x900x450mm (HxWxD) Includes 3 shelves

Code: FS4031

Size: 1800x900x450mm (HxWxD) 3 Adjustable Shelves







Lockable Cupboard & Wall Unit

Code	Description
FS4030	Lockable Cupboard
FS4031	Lockable Wall Unit
FS4030S *Extra Shelves to suit FS4030 *not available in grey	



Hutch Unit

Code	Description	Dimensions (WxHxD)
FS4032	Hutch	1200x1070x315mm
FS4033	Hutch	1500x1070x315mm
FS4034	Hutch	1800x1070x315mm

Filing Cabinet

-		
Code	Description	Dimensions (HxWxD)
FS4035	Filing Cabinet - 3 drawer	990x465x600mm
FS4036	Filing Cabinet - 4 drawer	1300x465x600mm

Code: FS4036 Lockable










Credenza Unit

Code	Description	Dimensions (WxHxD)	
FS4037	Credenza	1200x730x450mm	
FS4038	Credenza	1500x730x450mm	
FS4039	Credenza	1800x730x450mm	
Credenza Unit is not available in grey			







Round Table

Code	Description
FS4041	Round Table - 900mm round
FS4042	Round Table - 1200mm round



Coffee Table

Code	Description
FS4044	Coffee Table 600x900mm (WxL)

Counting Scales

- 20mm digit height LCD, white colour LED backlight
- 20 keys embossed membrane keyboard
- Function includes quantity checking alarm and checking weighing, auto unit weight update
- Battery provides up to 90 hours of continuous use
- Rechargeable battery & power option
- Platform Size: 230x300mm (DxW)
- Capacity: 30kg Increments: 1 gram

•	12	Months	warranty

Code	9	Description		
S321	0	Counting Scale		





Weighing Scales

- 20mm Digit Height LCD, white colour LED Backlight
- Battery provides up to 90 hours of continuous use
- Rechargeable battery & power option
- Unit Weight: 19kg
- Capacities: 30, 60 & 150kgs
- Weighting indicator can be benched mounted
- 12 Months warranty

Code	Description	Platform Size (DxW)	Increments
S3211	Weighing Scale 30kg	400x300mm	2 grams
S3212	Weighing Scale 60kg	500x400mm	5 grams
S3213	Weighing Scale 150kg	500x400mm	10 grams

Table Scales

- 52mm LCD Display, white colour LED Backlight
- 20 Keys embossed membrane Keyboard
- Function includes units conversion, parts counting percentage weighing, accumulation, nett/gross shift
- Battery provides up to 90 hours of continuous use
- Rechargeable battery and built & power option
- Platform Size: 240x370mm (DxW)
- Capacities: 15, 30 & 45kg
- 12 Months warranty



Code	Description	Increments
S3215	Weighing Scale 15kg	0.5 grams
S3216	Weighing Scale 30kg	1 gram
S3217	Weighing Scale 45kg	1 gram









Stainless Steel Portion Scales

- Standard Long-life 9V battery for portability
- All food grade stainless steel housing
- Compact design for precious table space
- Unit conversion available
- Auto-off function for power saving
- Supplied with 12-15 VDC/500mA power adaptor
- NSC (Approval No: 6/4C/226) and OIML Approved
- Platform Size: 180x240mm (DxW)
- 12 Months warranty

Code	Description	Increments
S3218	Portion Scale 1kg	1 gram
S3219	Portion Scale 2kg	2 grams
S3220	Portion Scale 5kg	5 grams



Stainless Steel Waterproof Scales



- Wash down design
- Completely stainless steel housing
- Red LED display
- 1/6,000,1/15,000 display division selectable
- KG/LB selectable weighing mode
- HI/LO/OK weight checking with choice of variety alarm
- Weight and times accumulation, full tare, pre-tare, zero tracking, keyboard calibration,
- Auto power off selectable
- Easily adjusted levelling feet for stability of the scale
- Platform Size: 190x230mm
- Scale operates fully submerged under water!

Code	Description	Increments
S3221	S/S Waterproof Scale 3kg	0.5 grams
S3222	S/S Waterproof Scale 6kg	1 gram
S3223	S/S Waterproof Scale 15kg	2 grams
S3224	S/S Waterproof Scale 30kg	5 grams

Shipping / Parcel Scales

- Low profile design
- Rigid construction
- Remote display unit for weighing ease
- Hold or net / gross function
- Unit conversion available (KG/LB/OZ)
- Large and bright easy-to-read LCD display
- Auto-off function for power saving in seconds (120, 180, 240, 360, off optional)
- Rechargeable Battery and AC adaptor supplied
- Function Keys: Zero, Tare, Hold, Unit, On/Off



Code	Description	Dimensions	Increments
S3230	Parcel Scale 30kg	310x310mm	10 grams
S3260	Parcel Scale 60kg	405x355mm	20 grams









Stainless Platform Scales

- Check weighing indicator
- Internal Resolution: 1/600,000
- Large LCD display with backlight
- Application Programs: accumulation, animal scale check
- Battery power and AC power supply
- Fully stainless steel
- Platform Size: 400x500mm (WxD)

Code	Description	Capacity	Increments
S3227	S/S Platform Scales	60kg	10 grams
S3228	S/S Platform Scales	150kg	20 grams





Price Computing Scales

- Ideal for use in fruit shops, butchers, deli's etc
- Internal resolution: 1/300,000
- Double side pole display
- Application Programs: Price computing, preset tare, accumulation, unit conversion
- Battery provide up to 90 hours of continuous use
- Supplied with AC power adaptor
- **Dual Increments**
- Platform Size: 230x300mm
- Trade approved!

Code	Description	Increments
S3231	Scale 6kg	1 / 2 grams
S3232	Price Scale 15kg	2 / 5 grams
S3233	Price Scale 30kg	5 / 10 grams

Hanging Scales

- Standard 20mm LCD display
- Programs Include zero and tare function
- Overload alarm to warn if have gone over the capacity
- Battery indication function to warn you of the current battery power level
- Waterproof front panel buttons

Code	Description	Increments
S3240	Hanging Scale 30kg	10 grams
S3241	Hanging Scale 100kg	50 grams
S3242	Hanging Scale 200kg	100 grams
S3243	Hanging Scale 300kg	100 grams









Crane Scales

- LCD Display backlight
- Programs Include zero and tare function
- Overload alarm to warn if have gone over the capacity
- Battery indication function to warm you of the current battery power level
- Uses AA Battery (not provided)
- Auto Power off

Code	Description	Capacity	Increments
S3246	Crane Scales	500kg	200 grams
S3247	Crane Scales	1000kg	500 grams





Great for weighing pallets and large bulky and heavy items

• Platform Size: 1200x1200mm

- Capacity: 2000 and 3000kg available
- Adjustable levelling feet for uneven ground
- Can be pit mounted so that it sits flush with the ground
- Low Profile 70mm height from ground level
- Construction: Mild Steel
- Power Supply: 240V

Code	Description	Capacity	Increments
PS2000	Floor Pallet Scale	2000kg	0.5 kilo
PS3000	Floor Pallet Scale	3000kg	0.5 kilo

2000KG Pallet Truck With Load Scales

Our scale pallet trucks are extremely reliable and highly accurate in measuring your pallet weight. This fork truck has a totalising function which adds up multiple pallet weights giving the total weight per shipment or order.

The weighing unit uses four AA batteries which give approx 4200 weighting actions

The unit gives a low battery warning and shuts off after 3 minutes

The digital display can be read from any angle in ambient light conditions

Optional scale printer unit available on request

Capacity: 2000kg

Scale Increments: 1kg

Scale Functions: Zero correction, gross/net weight, total weight

Overall Fork Width: 690mm

Minimum Fork Height: 76mm

Overall Fork Length: 1220mm

Overall Truck Length: 1650mm

Tine Size: 50x182mm

Steering Wheel Size: 50x180mm

Code	Description
T7221	Pallet Truck With Load Scales











Card No.

PRIORITY ORDER FORM

Head Office Postal Address: PO Box 2157, North Parramatta NSW 1750 Email: sales@mhaproducts.com.au

Sydney Tel: (02) 8865 1800 Fax: (02) 8865 1830

Melbourne

Tel: (03) 9982 4570 Fax: (03) 9982 4575 **Brisbane**

3 Digit Security Code:

Tel: (07) 3181 5630 Fax: (07) 3181 5635

Your Company Details		Please photocopy for future use		
Company Name:				
Invoice Address:				
Delivery Address:				
ABN:	Tel: ()	Fax: ()		
Contact Name:	Position:			
Contact Email:	Accounts Email:			
Your Order Number:	er:Date:			
Code Desc	cription Qty	Unit price Total price		
Freight Charges		Sub Total		
Standard metropolitan delivery charge of \$65.00 Extra freight charges will apply for bulky large or	excluding GST (Brisbane, Sydney & Melbourne) r long items however we will confirm this with you	Freight		
prior to processing your order.	d GST			
Freight charges to regional and all other areas wi	Il be quoted prior or upon receipt of your order.	Total (inc GST)		
D 1 0 1' (D)				
Payment Options (Please tick)		Order form Oct2017		
☐ Please email invoice for payment by direct do ☐ Please invoice on my 30 day account	account for	ept VISA, MASTERCARD & AMEX (no surcharge)		
Please invoice on my 14 day account	government department Australian Government orders	MasterCard VISA AMERICAN DOPRESS		
Please charge to credit card				
☐ VISA ☐ MASTERCARD ☐ AMEX	Card Holder's Signature	Out Full Date		
Card Holder's Full Name:		Card Expiry Date://		